

# Journal of Global Trends in Pharmaceutical Sciences



ISSN-2230-7346

# COMPARATIVE STUDY ON EFFICACY AND SAFETY OF BISOPROLOL AND METOPROLOL IN HYPERTENSION

<sup>1</sup> \*B. Swathi<sup>1</sup>Adeeba Sana, <sup>1</sup>Sana Tarannum, <sup>1</sup>Sumera Eram, <sup>2</sup>R.Sandhya, <sup>2</sup>P.Haritha

Department of Doctor of Pharmacy (Pharm.D), Bharat School of Pharmacy, Mangalpally, Ibrahimpatnam, Hyderabad-501510.

#### ARTICLE INFO

#### **Key Words**

Efficacy, Safety, Bisoprolol, Metoprolol, Patient medication adherence, Hypertension.



# **ABSTRACT**

Aim: to perform a comparative study on efficacy and safety of bisoprolol and metoprolol in hypertension. objective: to study the efficacy and safety of bisoprolol, and metoprolol and to ensure patient medication adherence. methodology: a follow-up prospective study is carried out in the hypertensive patients taking metoprolol or bisoprolol to evaluate the efficacy and safety of these drugs (metoprolol and bisoprolol) in the department of cardiology, durgabai deshmukh hospital, a 250 bedded multi-specialty hospital from october 2019 to march 2020.results: among the all outnumber of patients (200), metoprolol is given to 62% of patients and bisoprolol is given to 38% of patients. Conclusion: a comparative study on the efficacy and safety of bisoprolol and metoprolol in hypertension was examined. from the above data, it is apparent that metoprolol 50mg was considered more effective when compared to metoprolol 25mg and bisoprolol 5mg was considered more effective when compared to bisoprolol 2.5mg. Safety is ensured at a low dose because fewer side effects were observed at metoprolol 25mg and bisoprolol 2.5mg in hypertensive patients.

## **INTRODUCTION**

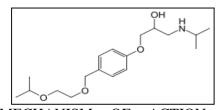
Hypertension is a common disease defined as persistently elevated arterial blood pressure (BP) 140/90 mmHg or above. Arterial BP is that the pressure within the arterial wall measured in millimeters of mercury (mm Hg), it is hemodynamically generated by the interplay between blood flow and resistance to the bloodstream. It's mathematically defined as the product of flow (CO) and total peripheral resistance (TPR) consistent with the subsequent equation:

$$BP = CO \times TPR^{[1]}$$

Hypertension can be cause due to secondary conditions, essential hypertension conditions and also it may be drug induced. [2]. Generally, symptoms are silent but severe symptoms include: Headaches, shortness of breath, flushing or dizziness etc.

# DRUGS IN THE STUDY: CHEMICAL FORMULA: C18H31NO4

**THERAPEUTIC CLASS**: Antihypertensive, Beta-BlockerDOSE: 2.5-5mg PO a Day; may increase to 10 mg PO a day.



MECHANISM OF ACTION: Bisoprolol competitively binds to and blocks beta-1 adrenergic receptors in the heart, thereby decreasing cardiac contractility and rate. This results in a reduction in cardiac output and lowers blood pressure. Additionally, bisoprolol prevent the release of renin that causes constriction of blood vessels.

# METOPROLOL CHEMICAL FORMULA: C15H25NO3 THERAPEUTIC CLASS: Antihypertensive

DOSE: 25-100 mg PO a day initially; usual range, 50-100 mg/day; not to exceed 400 mg/day

#### MECHANISM OF ACTION:

Metoprolol antagonizes beta 1 adrenergic receptors in the myocardium, thereby reducing the rate and force of myocardial contraction, and consequently a diminished cardiac output. This drug may also cause reduced secretion of renin with a subsequent reduction in levels of angiotensin II thus decreasing sympathetic activation, including vasoconstriction, aldosterone secretion. [4]

MATERIALS AND METHODS: This Follow up Prospective study was conducted for 6 months in the Department of Cardiology, Durgabai Deshmukh Hospital and Research Centre, a 300 bedded multispecialty hospital, Vidyanagar, Hyderabad. After obtaining the consent from the patients, they were accounted into the study; the study procedure was explained briefly before signing in the informed consent form. The study was conducted after informed

#### RESULTS AND DISCUSSION

written consent is taken from patients in all groups under the guidance of senior Cardiologist in the hospital. A total of 200 patients were enrolled in the study.

The details of patients are assembled by directly collecting the outpatient card and asking the patients. Then details were recorded in the data collection form.

All 200 patients both males and females with Hypertension with or without co morbidities are included and are divided into two groups based on their treatment.

GROUP A: Patients with Hypertension of age greater than 30yrs; undergoing treatment with METOPROLOL25 mg/ 50 mg once daily.

GROUP B: Patients with Hypertension of age greater than 30yrs; undergoing treatment with BISOPROLOL 2.5mg/5mg once or twice daily.

Blood pressure and heart rate were assessed each month for two groups and values are then statistically evaluated.

#### **Statistical analysis:**

All the data was analyzed using GraphPad Prism software version 8. Comparison among two groups was performed using unpaired 't' test and p-value < 0.05 was considered statistically significant. [

TREATMENT	NO. OF PATIENTS
Group A (Metoprolol)	124
Group B (Bisoprolol)	76
	200

**TABLE 5.1: SAMPLE SIZE** 

# AGE DISTRIBUTION TABLE-5.2 COMPARISON OF AGE DISTRIBUTION IN TWO GROUPS:

AGE	METOPROLOL	BISOPROLOL
30-60	72	42
>60	52	34

Sarad Pawar Naik , J. Global Trends Pharm Sci, 2021; 12 (4): 9826 - 9832

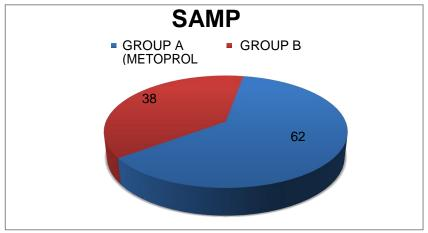
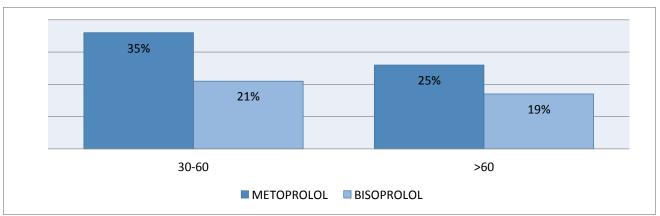


FIGURE 5.1:SAMPLE SIZE



**GENDER DISTRIBUTION** 

TABLE 5.3 COMPARISON OF GENDER DISTRIBUTION IN TWO GROUPS:

GENDER	METOPROLOL	BISOPROLOL
MALE	78	38
FEMALE	46	38

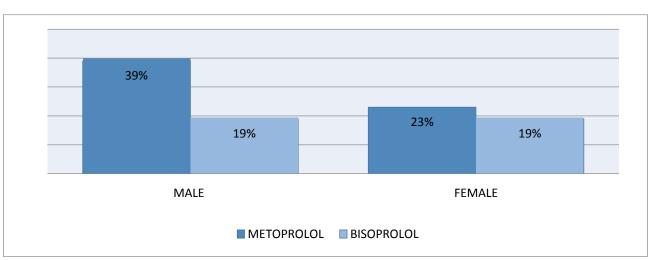


FIGURE 5.3. COMPARISON OF GENDER DISTRIBUTION IN TWO GROUP

## **BODY MASS INDEX**

TABLE 5.4 COMPARISON OF BMI IN TWO GROUPS:

THE SHOUNT HUDON OF BUILDING GROUPS.					
BMI	METOPROLOL	BISOPROLOL			
UNDERWEIGHT	15	10			
NORMAL	48	28			
OVERWEIGHT	36	23			
OBESE	25	15			

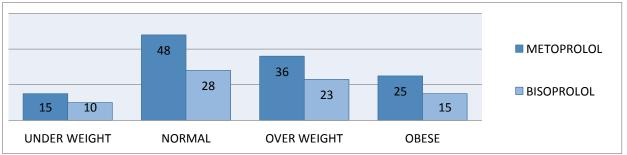


FIGURE 5.4 COMPARISON OF BMI IN TWO GROUPS: CHIEF COMPLAINTS

TABLE 5.5 COMPARISON OF CHIEF COMPLAINTS IN TWO GROUPS:

CHIEF COMPLAINTS	METOPROLOL	BISOPROLOL					
SOB	33	34					
CHEST PAIN	37	24					
PALPITATIONS	9	4					
GIDDINESS	14	5					
ANXIETY	8	8					
COUGH	20	13					

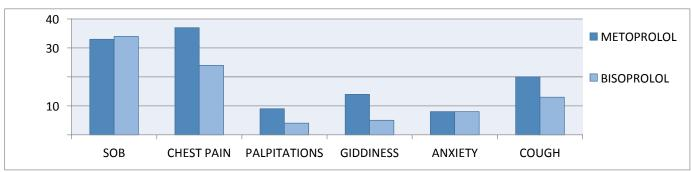


FIGURE 5.5 COMPARISON OF CHIEF COMPLAINTS IN TWO GROUPS

SIDE EFFECTS
TABLE 5.6.1 COMPARISON OF SIDE EFFECTS IN GROUP A

SIDE EFFECTS	25MG	50MG
HEADACHE	1	3
DIZZINESS	2	4
CONSTIPATION	4	4
COUGH	2	5
DYSPNEA	2	2
DIARRHEA	1	2
FATIGUE	2	3

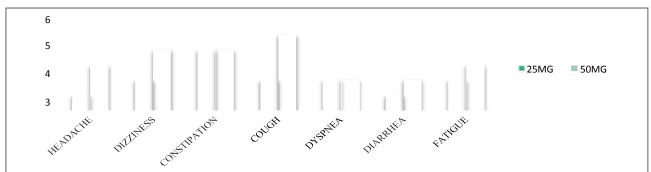


FIGURE 5.6.1 COMPARISON OF SIDE EFFECTS IN GROUP A TABLE 5.6.2 COMPARISON OF SIDE EFFECTS IN GROUP B:

SIDE EFFECTS	2.5MG	5MG
HEADACHE	2	3
FATIGUE	2	6
CONSTIPATION	1	1
COUGH	1	1
DYSPNEA	2	2
DIARRHEA	1	3

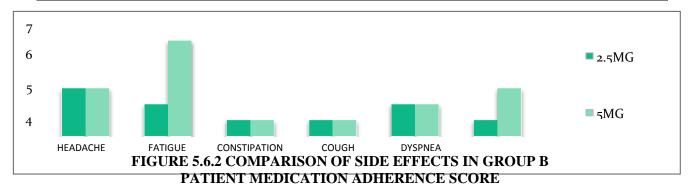


TABLE 5.7.1 PATIENT MEDICATION ADHERENCE SCORE IN GROUP A:

SCORE	<6 LOW	6-<8 (MEDIUM)	(HIGH)
25mg	3	14	30
50mg	7	29	41

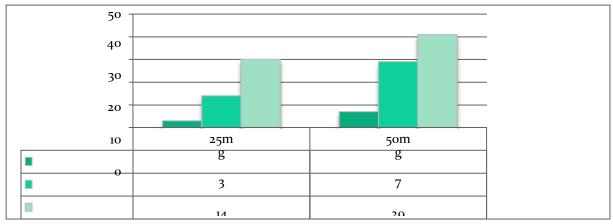
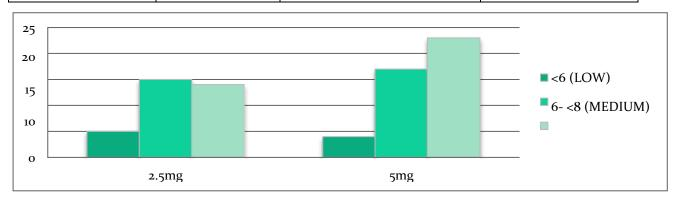


FIGURE 5.7.1 PATIENT MEDICATION ADHERENCE SCORE IN GROUP A:

TABLE 5.7.2 PATIENT MEDICATION ADHERENCE SCORE IN GROUP B:

SCORE:	<6 (LOW)	6- <8 (MEDIUM)	8 (HIGH)
2.5 mg	5	15	14
5mg	4	17	23



#### FIGURE 5.7.2 PATIENT MEDICATION ADHERENCE SCORE IN GROUP B

STATISTICAL ANALYSIS:

**Unpaired t - test:** 

**BLOOD PRESSURE:** 

Systolic blood pressure analysis of Group A (Metoprolol): Review (50mg) vs. Review (25mg)

TEST	DF	P value	T statistic	One tailed ortwo tailed	Statistical Significance
Unpaired t-test	122	0.0192	2.372	Two-tailed	Yes

**Result:** The above table shows that there is a significant difference between systolic bloodpressure after treatment with Metoprolol in Review of 50mg and Review of 25mg. Diastolic blood pressure analysis of Group A (Metoprolol): Review (50mg) vs. Review (25mg)

TEST	DF	P-value	T statistic	One-tailed ortwo-tailed	Statistical Significance
Unpaired t test	116	0.7747	0.2868	Two tailed	No

**Result:** The above table shows that there is no significant difference between diastolic bloodpressure after treatment with Metoprolol in Review of 50mg and Review of 25mg.

Systolic blood pressure analysis of Group B (Bisoprolol): Review (5mg) vs. Review (2.5mg)

TEST	DF	P-value	T statistic	One-tailed ortwo-tailed	Statistical Significance
Unpaired t test	74	0.0013	3.336	Two-tailed	Yes

**Result:** The above table shows that there is a significant difference between systolic blood pressure After treatment with Bisoprolol in Review of 5mg and Review of 2.5mg.

Diastolic blood pressure analysis of Group B (Bisoprolol): Review (5mg) vs. Review (2.5mg)

TEST	DF	P value	T statistic	One tailed ortwo tailed	Statistical Significance
Unpaired t test	74	0.0002	3.871	Two-tailed	Yes

**Result:** The above table shows that there is a significant difference between diastolic blood pressure After treatment with Bisoprolol in Review of 5mg and Review of 2.5mg.

#### **HEART RATE:**

## Heart rate analysis of Group A (Metoprolol): Review (50mg) vs. Review (25mg)

TEST	DF	P value	T statistic	One tailednor two tailed	Statistical Significance
Unpaired t test	114	0.0084	2.681	Two tailed	Yes

**Result:** The above table shows that there is a significant difference between heart rateafter treatment with Metoprolol in Review of 50mg and Review of 25mg.

5.10.2. Heart rate analysis of Group B (Bisoprolol): Review (5mg) vs. Review (2.5mg)

TEST	DF	P-value	T statistic	One-tailed or two- tailed	Statistical Significance
Unpaired t test	74	0.9621	0.0476	Two tailed	No

**Result:** The above table shows that there is no significant difference between heart rate aftertreatment with Bisoprolol in Review of 5mg and Review of 2.5mg.

#### **CONCLUSION:**

A comparative study on the efficacy and safety of Bisoprolol and Metoprolol in Hypertension was studied. From the above data, it is evident that Metoprolol 50mg was considered more effective when compared to Metoprolol 25mg and Bisoprolol 5mg was considered more effective when compared to Bisoprolol 2.5mg. Safety is ensured at a low dose because fewer side effects were observed at Metoprolol 25mg and Bisoprolol 2.5mg in hypertensive patients.

#### ETHICS AND CONSENT

The entire study was conducted according to the ethical committee guidelines of Durgabai Deshmukh hospital. All the relevant and necessary data was collected from out-patient record, laboratory investigation reports, prescriptions and patient medication adherence questionnaire by interviewing the patients.

#### **CONFLICTS OF INTEREST: None.**

#### **REFERENCES:**

- Joseph T. DiPiro, Robert L. Talbert et al; Pharmacotherapy a Pathophysiologic Approach Eighth Edition, pg.no. 102-103
- 2. Kimberly Holland et al (2018): Everything you need to know about high blood pressure (Hypertension).
- 3. Joseph T. DiPiro, Robert L. Talbert et al; Pharmacotherapy a Pathophysiologic Approach Eighth Edition, pg.no. 102-103
- 4. Morris J, Dunham A: Metoprolol.
- 5. K.Visweswara Rao Biostatistics in Brief Made Easy; Jaypee Brothers medical publishers(P) LTD; (122).